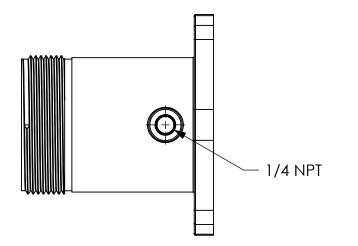
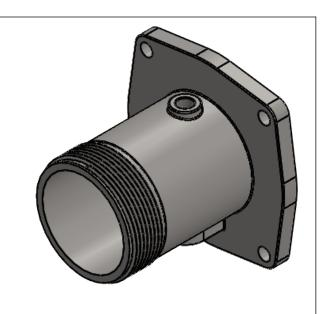
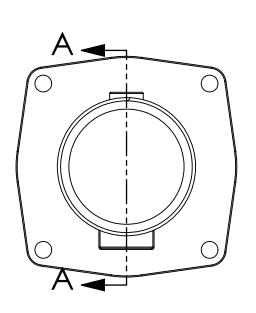
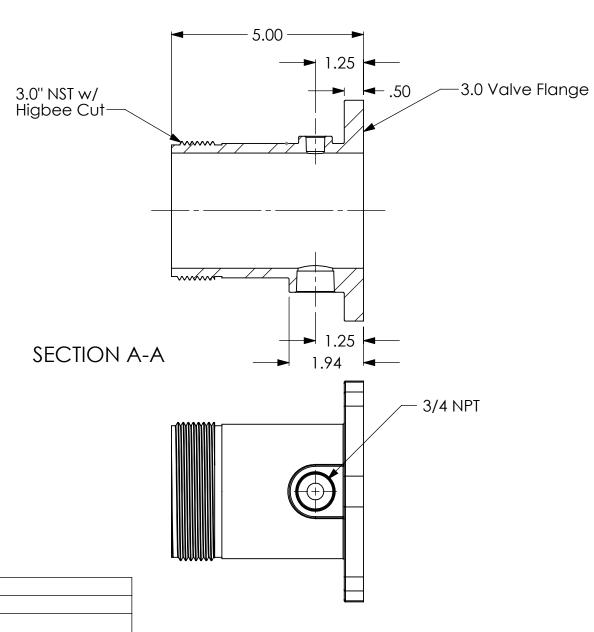
NOTES:

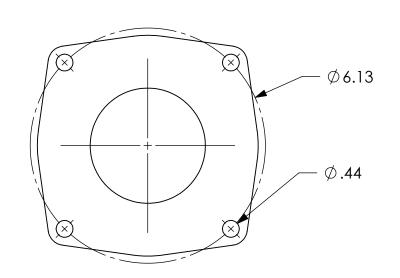
MATERIAL: AISI 304 STAINLESS STEEL.











DRAWING NOTES UNLESS OTHERWISE SPECIFIED 1. All dimensions are in inches. 2. Do not scale drawing. 3. Decimal Tolerance X.XX = +/- 0.01 4. Decimal Tolerance X.XX = +/- 0.005 5. Fractional Tolerance X/X = +/- 1/16 6. Angle Tolerance: +/- 1.0 degree

APPROXIMATE WEIGHT (LBS) 6.545

THE INFORMATION CONTAINED IN THIS DRAWING IS THE SOLE PROPERTY OF FIRE PROGRAMS, LLC. ANY REPRODUCTION IN PART OR AS A WHOLE WITHOUT THE WRITTEN PERMISSION OF FIRE PROGRAMS, LLC IS PROHIBITED.

6405 SW 38th St, Bldg 200 Ocala, FL 34474 Phone: 800.327.7638 www.fireprograms.com

Cstg 3.0 Vlv x 3.0 NST w/ Drain

500443

SHEET SCALE 1:2.5 Α SHEET DATE 10/31/2024 1 of 1

10/31/2024 Initial Release Α C:\FP Engineering\Fire Programs\Solidworks\Flanges\Valve Flanges NST\

DATE

REV.

REVISIONS

DESCRIPTION

Tuesday, December 31, 2024

500443 Cstg 3.0 VIv x 3.0 NST Reference