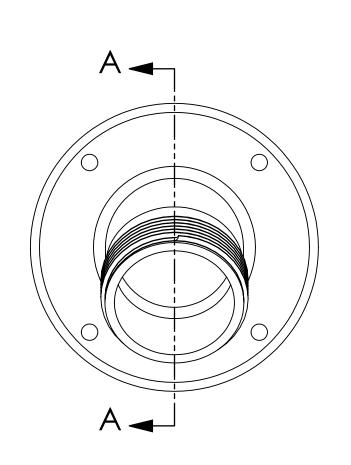
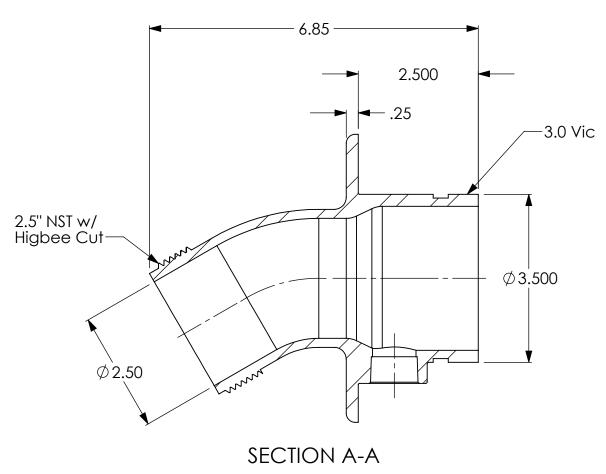
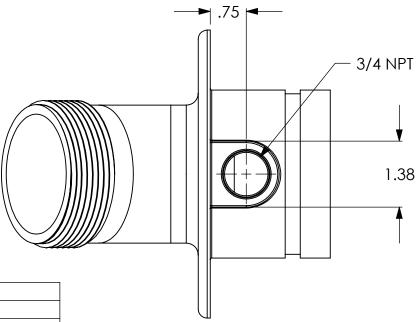
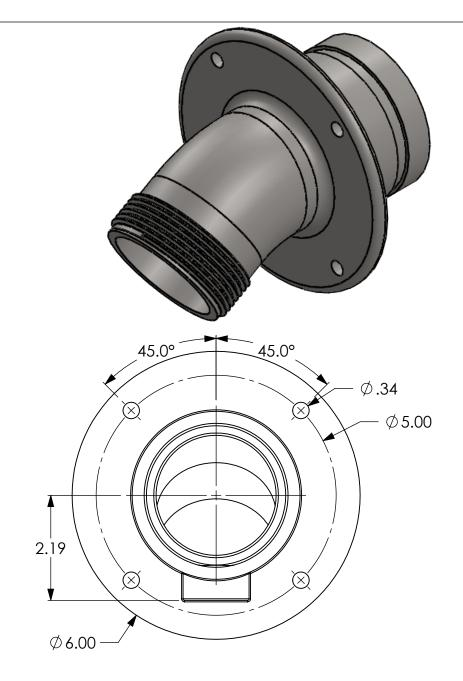
NOTES:

MATERIAL: AISI 304 STAINLESS STEEL.









- DRAWING NOTES UNLESS
 OTHERWISE SPECIFIED
 1. All dimensions are in inches.
 2. Do not scale drawing.
 3. Decimal Tolerance X.XX = +/- 0.01
 4. Decimal Tolerance X.XXX = +/- 0.005
 5. Fractional Tolerance X/X = +/- 1/16
 6. Angle Tolerance: 0.5 degrees

APPROXIMATE WEIGHT (LBS) 5.403

THE INFORMATION CONTAINED IN THIS DRAWING IS THE SOLE PROPERTY OF FIRE PROGRAMS, LLC. ANY REPRODUCTION IN PART OR AS A WHOLE WITHOUT THE WRITTEN PERMISSION OF FIRE PROGRAMS, LLC IS PROHIBITED.

6405 SW 38th St, Bldg 200 Ocala, FL 34474 Phone: 800.327.7638 www.fireprograms.com

Cstg 2.5 NST 30 Deg x 3.0 V

W/ Mtg Flange

500257

SHEET SCALE 1:2 SHEET DATE 9/17/2020 1 of 1

C:\FP Engineering\BradE\Solidworks\Flange Mount NST Fittings\

DATE

9/17/2020

REV.

Α

REVISIONS

DESCRIPTION

Initial Release